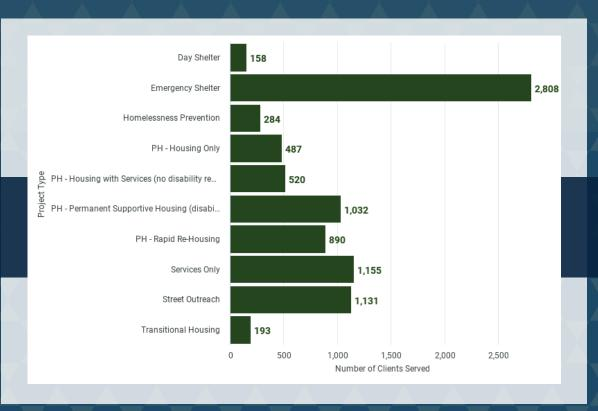
Demographics Overview

All Clients Served



464

7.2%

1.301

15.3%

1,003

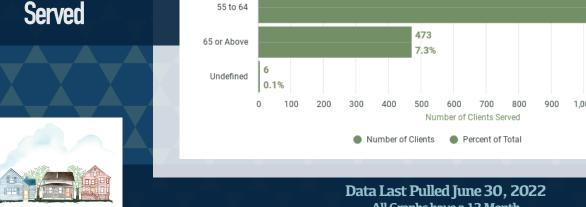
15.5%

1,138

17.6%

1,105

Age of Clients
Served



0 to 17

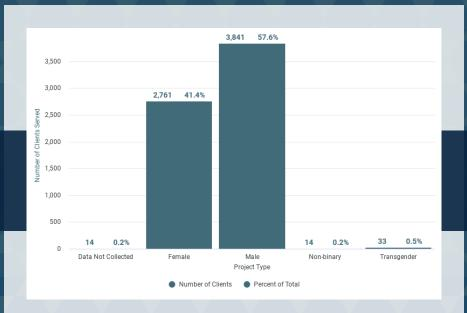
18 to 24

25 to 34

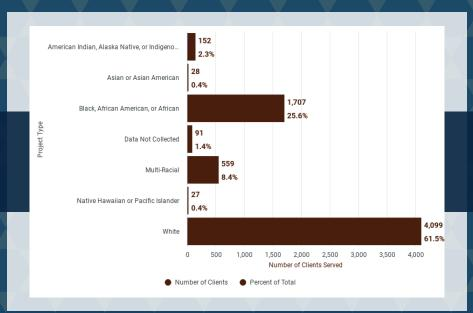
35 to 44

45 to 54

Gender of Clients Served



Race of Clients Served



Ethnicity of Clients Served

